Appropriate Authority: Kent

About this bulletin

This bulletin presents information about complaints defined under the Police Reform Act 2002, as amended by the Police and Crime Act 2017. The new legislation came into effect on 1 February 2020 (4 January 2021 for the British Transport Police). It sets out performance against a number of measures and compares force (MSF) group and with the overall result for all forces (national). Data relating to complaints made prior to 1 February 2020 will be reported separately and in line with the previous performance framework Please note: Data regarding complaints handled outside of Schedule 3 is extracted from a different system by Bedfordshire Police, Cambridgeshire Constabulary & Hertfordshire Constabulary than by other forces. This data is currently considered experimental, therefore the data may not offer a direct comparison with other forces.

As reported in the Annual Police Complaint Statistics, data for 2020/21 was considered experimental. Due to this, 'Same Period Last Year' figures are not contained in this bulletin.

Contents

Section A1:1: Complaint cases logged and initial handling Section A1.2: Allegations logged – what has been complained about Section A1.3: Allegations logged – what has been complained about – top five allegation categories and their subcategorie Section A1.4: Allegations logged – what has been complained about (category) and the situational context of allegations (

Section A2: Allegations timeliness

Section A3.1: How allegations were finalised and their decisions Section A3.2: Allegation decisions by what was complained about (category)

Section A4: Complaint cases timeliness

Section B.1: Investigations (all investigation types) – timeliness

Section B.2: Investigations (by type of investigation) – timeliness

Section C: Referrals

Section D1: Reviews received

Section D2: Reviews timeliness

Section D3: Decisions on reviews

Section E1.1: Allegation actions – on complaint cases handled outside of Schedule 3 Section E1.2: Allegation actions – on complaint cases handled under Schedule 3 Section E2: Focus on RPRP, UPP, misconduct and criminal outcomes (for complaint cases handled under Schedule 3)

Notes

Reporting Period: 01 April 2021 - 31 March 2022 (Q4 2021/22)

Most Similar Force (MSF) Group: Avon And Somerset, Derbyshire, Essex, Hertfordshire, Kent, Northamptonshire, Nottinghamshire, Staffordshire



	Acronyms used in this bulletin
	Force – year to date force numbers
es factors)	IOPC – Independent Office for Police Conduct
	Inc. – including
	Ind – independent investigation
	Loc – local investigation
	LPB – local policing body
	MSF – most similar force
	Nat. – national
	No. – number
	PRA – the Police Reform Act 2002
	RPRP – reflective practice review process
	UPP – unsatisfactory performance procedure

Appropriate Authority: Kent

Section A1.1: Complaint cases logged and initial handling

This section presents information relating to the force's contact with customers and their initial handling of the complaint cases. It shows how long, on average, it takes from the customer's perspective from when they made the complaint and the force's performance of the initial handling from when it received the complaint.

Complaint cases with 'invalid dates' have been removed from timeliness measures. Please refer to the performance framework counting rules and calculations on the IOPC website for explanations of customer perspective, initial handling and invalid dates.

To contact complainants

Average number of working days	Customer perspective	Initial handling performance
Force	14	12
MSF Average	12	5
National	13	9

To log complaint cases

Average number of working days	Customer perspective	Initial handling performance
Force	17	15
MSF Average	14	6
National	9	5

Please note: average times presented in the above tables are rounded to the nearest whole number. In comparison, the charts present the exact result.

Complaint cases logged

Complaint cases logged

No. of complaint cases logged per 1,000 employees

Reasons complaint cases are recorded under Schedule 3 of the PRA 2002

The below table presents the number of complaint cases handled under Schedule 3 of the PRA 2002 (formal handling) and the reasons why

Reason complaint case recorded under Schedule

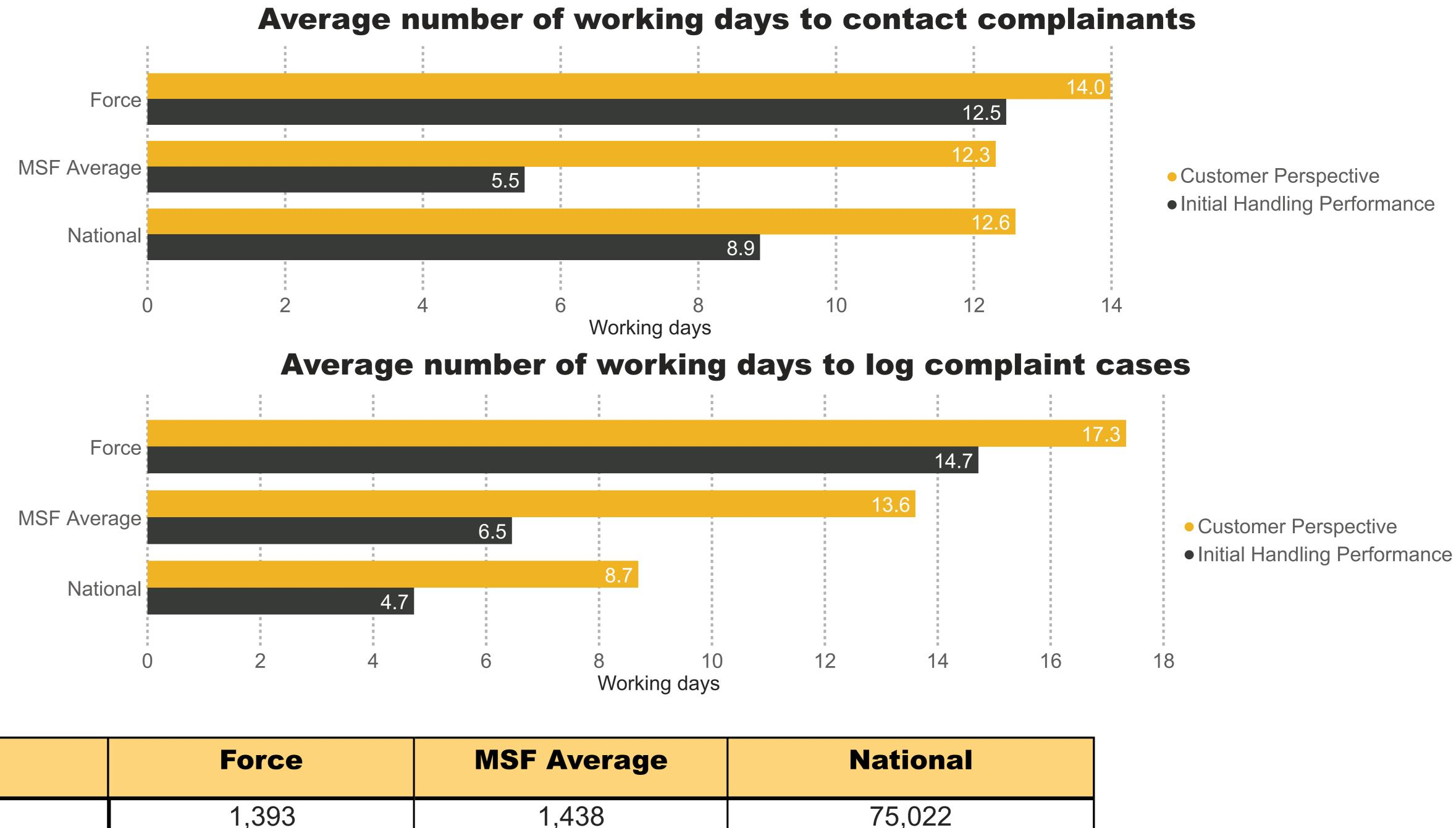
AA/body responsible for initial handling decides

Complainant wishes the complaint be recorded

Dissatisfaction after initial handling

Nature of the allegation(s) in the complaint

Reporting Period: 01 April 2021 - 31 March 2022 (Q4 2021/22)



Force	MSF Average
1,393	1,438
188	312

	Fo	rce	MSF Average			ional
e 3	No. %		No. %		No.	%
	727	56 %	441	49 %	14,760	41 %
	33	3 %	100	15 %	11,459	32 %
	228	18 %	99	16 %	4,021	11 %
	305	24 %	155	21 %	5,498	15 %



309

Appropriate Authority: Kent

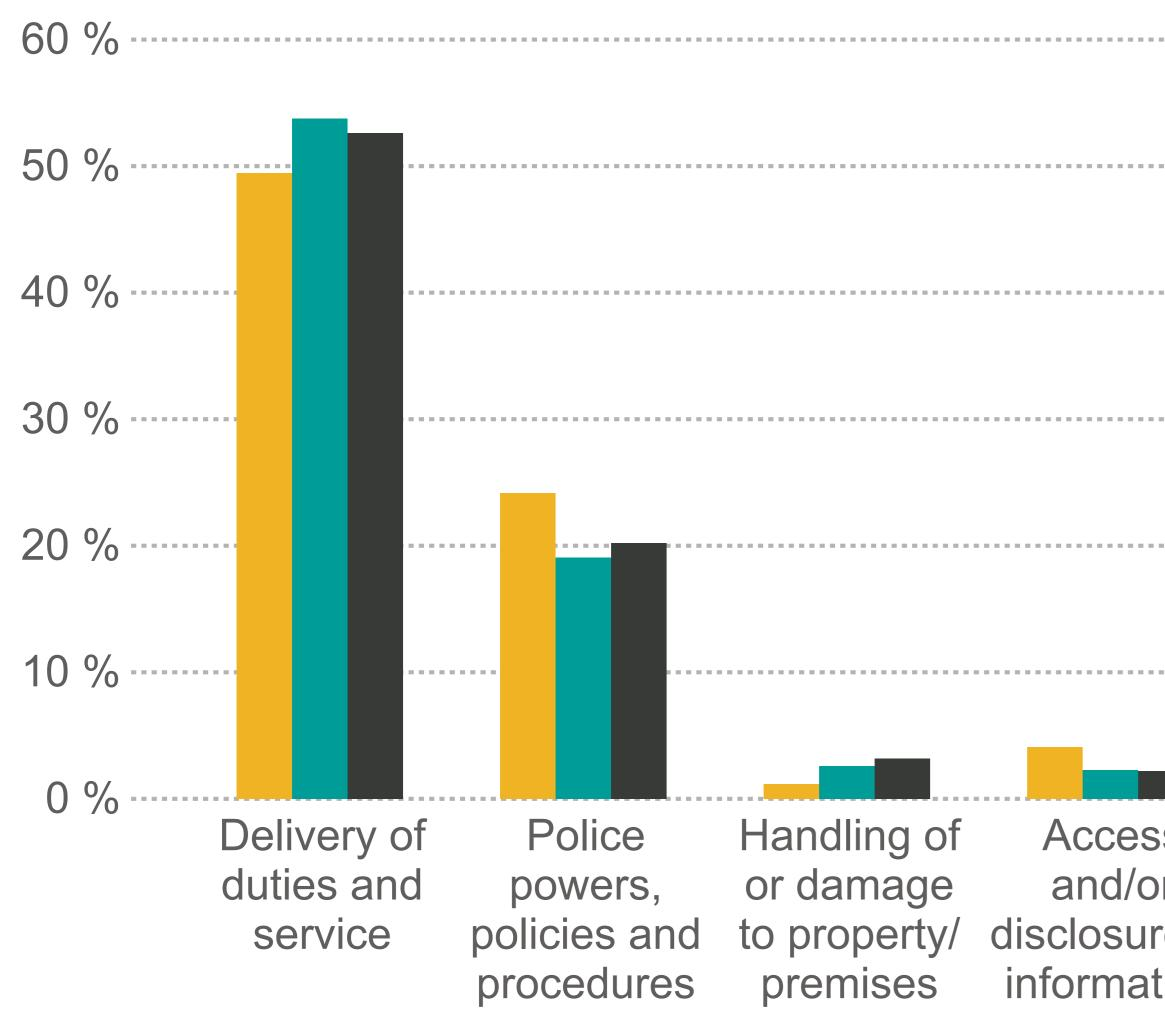
Section A1.2: Allegations logged - what has been complained about

This section presents information that shows what people complain about. Allegation categories capture the root of the dissatisfaction expressed in a complaint. A complaint case will contain one or more allegations and one category is selected for each allegation logged.

Please refer to our <u>Guidance on capturing data about police complaints</u> for guidance on logging allegations and complaint category definitions.

	Delivery of duties and service	Police powers, policies and procedures	Handling of or damage to property/ premises	Access and/or disclosure of information	vehicles	Discriminatory behaviour	Abuse of position/ corruption	Individual behaviours	Sexual conduct	Discreditable conduct	Other	Total
Force	1,591	777	38	131	12	204	74	267	11	7	106	3,218
MSF Average	1,492	519	71	64	23	109	50	386	8	13	33	2,769
National	63,511	24,386	3,861	2,668	1,298	3,735	1,639	16,767	279	622	1,925	120,691
Force	49 %	24 %	1 %	4 %	0 %	6 %	2 %	8 %	0 %	0 %	3 %	100 %
MSF Average	54 %	19 %	3 %	2 %	1 %	4 %	2 %	14 %	0 %	0 %	1 %	100 %
National	53 %	20 %	3 %	2 %	1 %	3 %	1 %	14 %	0 %	1 %	2 %	100 %

What has been complained about



Reporting Period: 01 April 2021 - 31 March 2022 (Q4 2021/22

Allegations logged

Allegations Logged No. of allegations logged per 1,000

								 Force MSF Average National
ss or re of tion	Use of police vehicles	Discrimina behaviour	Abuse of position/ corruption	Individual behaviours	Sexual conduct	Discredita conduct	Other	



2)

	Force	MSF Average	National		
	3,218	2,769	120,694		
) employees	434	585	497		

Appropriate Authority: Kent

Section A1.3: Allegations logged – what has been complained about – top five allegation categories and their subcategories

		For	се	MSF A	verage	National	
Category	Subcategory	No.	%	No.	%	No.	%
Delivery of duties and service	Total	1,591	49 %	1,492	54 %	63,511	53 %
	Police action following contact	321	20 %	709	45 %	28,043	44 %
	Decisions	83	5 %	199	14 %	8,409	13 %
	General level of service	1,126	71 %	399	27 %	21,444	34 %
	Information	61	4 %	185	13 %	5,614	9 %
	None	0	0 %	0	0 %	1	0 %
Police powers, policies and	Total	777	24 %	519	19 %	24,386	20 %
procedures	Stops, and stop and search	21	3 %	22	5 %	1,724	7 %
	Searches of premises and seizure of property	121	16 %	75	14 %	3,113	13 %
	Power to arrest and detain	102	13 %	69	13 %	3,718	15 %
	Detention in police custody	116	15 %	76	14 %	3,182	13 %
	Bail, identification and interview procedures	41	5 %	21	4 %	838	3 %
	Use of force	200	26 %	165	32 %	7,104	29 %
	Evidential procedures	106	14 %	35	7 %	1,517	6 %
	Out of court disposals	5	1 %	14	3 %	306	1 %
	Other policies and procedures	65	8 %	42	9 %	2,881	12 %
	Impolite and intolerant actions	0	0 %	0	0 %	0	0 %
	None	0	0 %	0	0 %	2	0 %
	Use of force and detention in custody	0	0 %	0	0 %	1	0 %
Access and/or disclosure of	Total	131	4 %	64	2 %	2,668	2 %
information	Use of police systems	7	5 %	5	8 %	181	7 %
	Disclosure of information	97	74 %	47	71 %	1,855	70 %
	Handling of information	20	15 %	10	17 %	543	20 %
	Accessing and handling of information from other sources	7	5 %	2	4 %	89	3 %
Discriminatory behaviour	Total	204	6 %	109	4 %	3,735	3 %
	Age	3	1 %	2	1 %	47	1 %
	Disability	42	21 %	21	17 %	555	15 %
	Gender reassignment	1	0 %	0	1 %	29	1 %
	Marriage and civil partnership	0	0 %	0	0 %	3	0 %
	Pregnancy and maternity	0	0 %	0	0 %	2	0 %
	Race	104	51 %	57	54 %	2,221	59 %
	Religion or belief	6	3 %	3	3 %	92	2 %
	Sex	33	16 %	15	14 %	401	11 %
	Sexual orientation	2	1 %	2	2 %	103	3 %
	Other	13	6 %	8	8 %	281	8 %
	None	0	0 %	0	0 %	1	0 %
Individual behaviours	Total	267	8 %	386	14 %	16,767	14 %
	Unprofessional attitude and disrespect	92	34 %	112	32 %	4,906	29 %
	Lack of fairness and impartiality	55	21 %	73	18 %	2,528	15 %
	Overbearing or harassing behaviours	27	10 %	76	17 %	2,945	18 %
	Impolite language / tone	48	18 %	92	23 %	4,335	26 %
	Impolite and intolerant actions	45	17 %	34	10 %	2,053	12 %
	Other neglect or failure in duty	0	0 %	0	0 %	0	0 %

Reporting Period: 01 April 2021 - 31 March 2022 (Q4 2021/22)



Independent Office for Police Conduct

This section presents the five most commonly recorded categories for allegations that have been logged.

A complaint case will contain one or more allegations and one category (and sub-category, where available) is selected for each allegation logged.

Total % is of the total number of allegations logged.

Appropriate Authority: Kent

Section A1.4: Allegations logged – What has been complained about (category) and the situational context of complaints (factors)

		Allegation category										
Factors ▲	Delivery of duties and service	Police powers, policies and procedures	Handling of or damage to property/ premises	Access and/or disclosure of information	Use of police vehicles	Discriminatory behaviour		Individual behaviours		Discreditable conduct	Other	Total
Arrest	79	217	1	7	0	17	5	11	2	0	0	339
Call handling	42	1	0	0	1	2	0	11	0	0	0	57
Child protection / CSA / CSE	2	2	0	3	0	0	0	0	0	0	0	7
Coronavirus – other	12	1	0	0	0	1	0	2	0	1	0	17
Coronavirus – police powers on	0	1	0	0	0	0	0	0	0	0	0	1
infectiou												
Coronavirus – police powers on restricti	2	0	0	0	0	0	0	1	0	0	0	3
Custody	44	128	1	4	0	6	1	14	1	0	0	199
Death	8	2	0	1	0	0	1	2	1	0	0	15
Domestic / gender abuse	14	3	0	3	0	3	1	2	0	0	0	26
Drugs / alcohol	1	2	0	0	0	0	0	0	0	0	0	3
Firearms	0	0	0	0	1	0	0	0	0	0	0	1
Hate crime	1	0	0	0	0	2	0	0	0	0	1	4
Investigation	442	101	1	25	0	34	16	29	0	0	54	702
Mental health	16	19	0	2	0	6	1	4	0	0	1	49
Missing persons	5	1	0	0	0	0	0	1	0	0	0	7
Neighbourhood policing	18	1	0	4	0	1	0	4	0	0	0	28
None	813	231	20	81	5	122	43	172	3	5	49	1,544
Premises search	7	51	14	0	0	2	2	5	0	0	0	81
Public order incident	1	1	0	0	0	1	0	0	0	0	0	3
Restraint equipment	0	7	0	0	0	0	0	0	0	0	0	7
Roads/traffic	21	7	0	2	5	3	0	3	0	0	1	42
Serious injury	2	9	0	0	0	0	0	0	0	0	0	11
Social media	2	0	0	0	0	0	0	1	0	0	1	4
Stop and/or search	4	17	0	0	0	5	0	1	1	0	0	28
Taser	1	3	0	0	0	0	0	0	0	0	0	4
VAWG - dissatisfaction handling	177	1	0	1	0	2	3	0	0	0	0	184
VAWG - police perpetrated	4	64	0	0	0	0	4	5	7	0	0	84

This section presents information that shows what people are complaining about using a combination of allegation categories and factors. Categories capture the root of the dissatisfaction expressed in a complaint. Factors capture the situational context of the dissatisfaction expressed in a complaint. The combination of categories and factors provides a richer picture of what people are complaining about compared to the categories alone.

Each allegation should have a single category selected. However, multiple factors can be selected on a single allegation. Therefore, the sum of factors will not equal the total allegations logged in each category. Please refer to our Guidance on capturing data about police complaints for definitions of categories and factors.





Independent Office for Police Conduct

Appropriate Authority: Kent

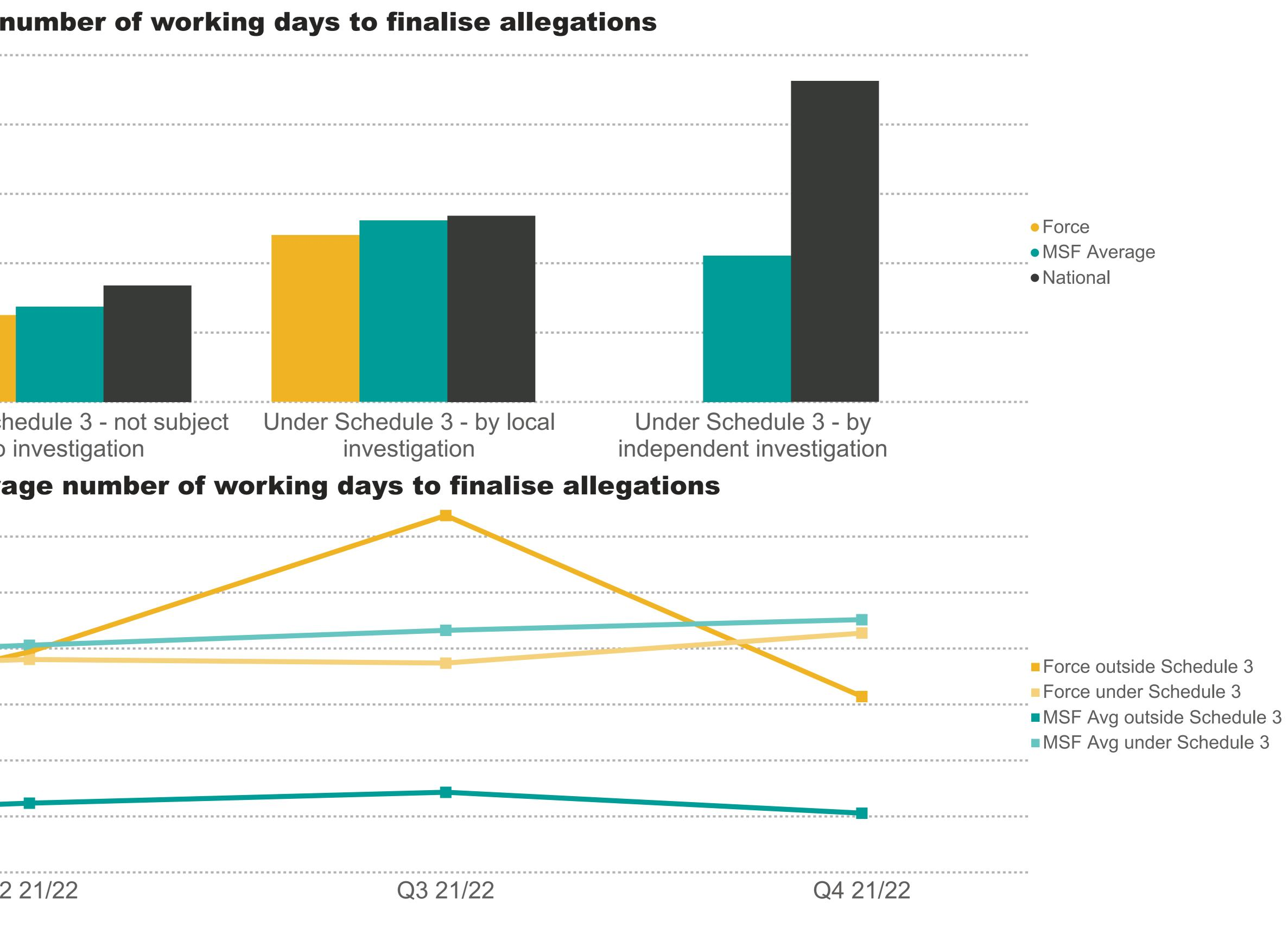
Section A2: Allegations timeliness

Average number of working days to finalise allegations	Force	MSF Average	National
Outside of Schedule 3	53	20	21
Under Schedule 3 - not subject to investigation	63	69	84
Under Schedule 3 - by local investigation	120	131	134
Under Schedule 3 - by directed investigation	0	0	0
Under Schedule 3 - by independent investigation	0	105	231
250 200 150 100	verage	number	
50	•••••		
Outside of Schedule 3	to	chedule 3 - o investigat age num	ion
120			
100 ·····			
80 80			
60			
4 0			
20			
0 Q1 21/22	Q	2 21/22	

This section presents the time it takes the force to finalise allegations by how they were handled. If gives a breakdown of allegations handled informally outside of Schedule 3 and those that were handled formally by either by investigation or handled other than by investigation. Timeliness is calculated from the date the allegation was received by the force.

At present, allegations finalised by directed investigations are being included under 'local' investigation'. This breakdown will be available in future bulletins.

Allegations with 'invalid dates' have been removed from the data shown. Please refer to the performance framework counting rules and calculations on the **IOPC** website for an explanation of invalid dates.





Appropriate Authority: Kent

Section A3.1: How allegations were handled and their decisions

This section presents a breakdown of how allegations were handled information and the decisions being given. An allegation decision is logged for each allegation finalised. The allegation decision reflects how the complaint case has been handled, with different means of handling. Both the allegation decisions and the subsequent actions available will depend on two things: firstly, whether the complaint case has been handled outside or under Schedule 3; and secondly, the means of handling where it has been dealt with under Schedule 3. Please refer to our <u>Guidance on capturing data about police complaints</u> for details of allegation decisions.

How allegations were handled

Under Schedule 3 investigated (not subject to special proced

Under Schedule 3 investigated (subject to special procedure

Under Schedule 3 - not investigated

Outside of Schedule 3

Total

Please note that figures presented in these tables may be under-representing the number of allegations finalised under Schedule 3 and investigated (not subject to special procedures), instead grouping some of these allegations as finalised under Schedule 3 and not investigated. This is because police forces were not able to consistently and accurately collect this data on their systems until the implementation of an upgrade from November 2020.

How allegations were handled	Out	side of S	Schedu	le 3	Und	er Sche investi	edule 3 - not ligated Under Schedule 3 investigated (subject to special procedures)			d Under Schedule 3 investigated (not subject to special procedures)						
Allegation decision	Force	Force	Nat.	Nat.	Force	Force	Nat.	Nat.	Force	Force	Nat.	Nat.	Force	Force	Nat.	Nat.
	%	No.	%	No.	%	No.	%	No.	%	No.	%	No.	%	No.	%	No.
No further action			0 %	1	<mark>3</mark> 1 %	675	11 %	6,063			1 %	20	3 %	18	10 %	1,746
Regulation 41 applies							0 %	185					-		1 %	114
Service provided - unable to determine					3 %	69	5 %	2,872			2 %	23	1 %	9	5 %	788
Service provided - not acceptable					11 %	230	12 %	6,916	8 %	2	4 %	58	16 %	105	10 %	1,724
Service provided - acceptable					<mark>52</mark> %	1106	67 %	37,733	17 %	4	16 %	224	<mark>76 %</mark>	512	71 %	11,912
Not Resolved	19 %	48	6 %	2,671												
Resolved	81 %	210	94 %	40,449												
No Case to Answer									<mark>67 %</mark>	16	52 %	704				
Case to Answer									8 %	2	22 %	294				
Withdrawal					3 %	67	4 %	2,306			3 %	36	5 %	33	3 %	525
Total	8 %	258	37 %	43,121	69 %	2147	48 %	56,075	1 %	24	1 %	1,359	22 %	677	14 %	16,809

Reporting Period: 01 April 2021 - 31 March 2022 (Q4 2021/22)

	Force No.	Force %	MSF Average No.	MSF Average %	National No.	National %
edures)	677	22 %	391	14 %	16,810	14 %
res)	24	1 %	28	1 %	1,359	1 %
	2,147	69 %	1425	53 %	56,077	48 %
	258	8 %	776	32 %	43,127	37 %
	3,106	100 %	2620	100 %	117,373	100 %



Appropriate Authority: Kent

Section A3.2: Allegation decisions by what was complained about (category)

This section presents information about allegations handled both informally, grouped by the allegation decision and the category selected on each allegation. Each allegation has a single category selected.

		Allegation category										
Allegation decisions	Delivery of duties and service	Police powers, policies and procedures	Handling of or damage to property/ premises	Access and/or disclosure of information	Use of police vehicles	Discriminatory behaviour		Individual behaviours		Discreditable conduct	Other	Total
No further action	326	120	5	57	2	36	32	32	3	1	79	693
Regulation 41 applies	0	0	0	0	0	0	0	0	0	0	0	0
Service provided - unable to determine	43	7	3	3	1	3	3	14	0	0	1	78
Service provided - not acceptable	237	52	5	5	1	10	2	23	0	1	1	337
Service provided - acceptable	841	441	17	42	3	127	16	118	6	3	8	1,622
Not Resolved	41	0	0	0	0	0	0	1	0	0	6	48
Resolved	119	23	8	6	6	2	6	19	0	0	21	210
No Case to Answer	1	4	0	1	0	4	1	1	0	3	1	16
Case to Answer	0	0	0	0	0	0	1	1	0	0	0	2
Withdrawal	48	18	1	8	0	12	5	8	0	0	0	100

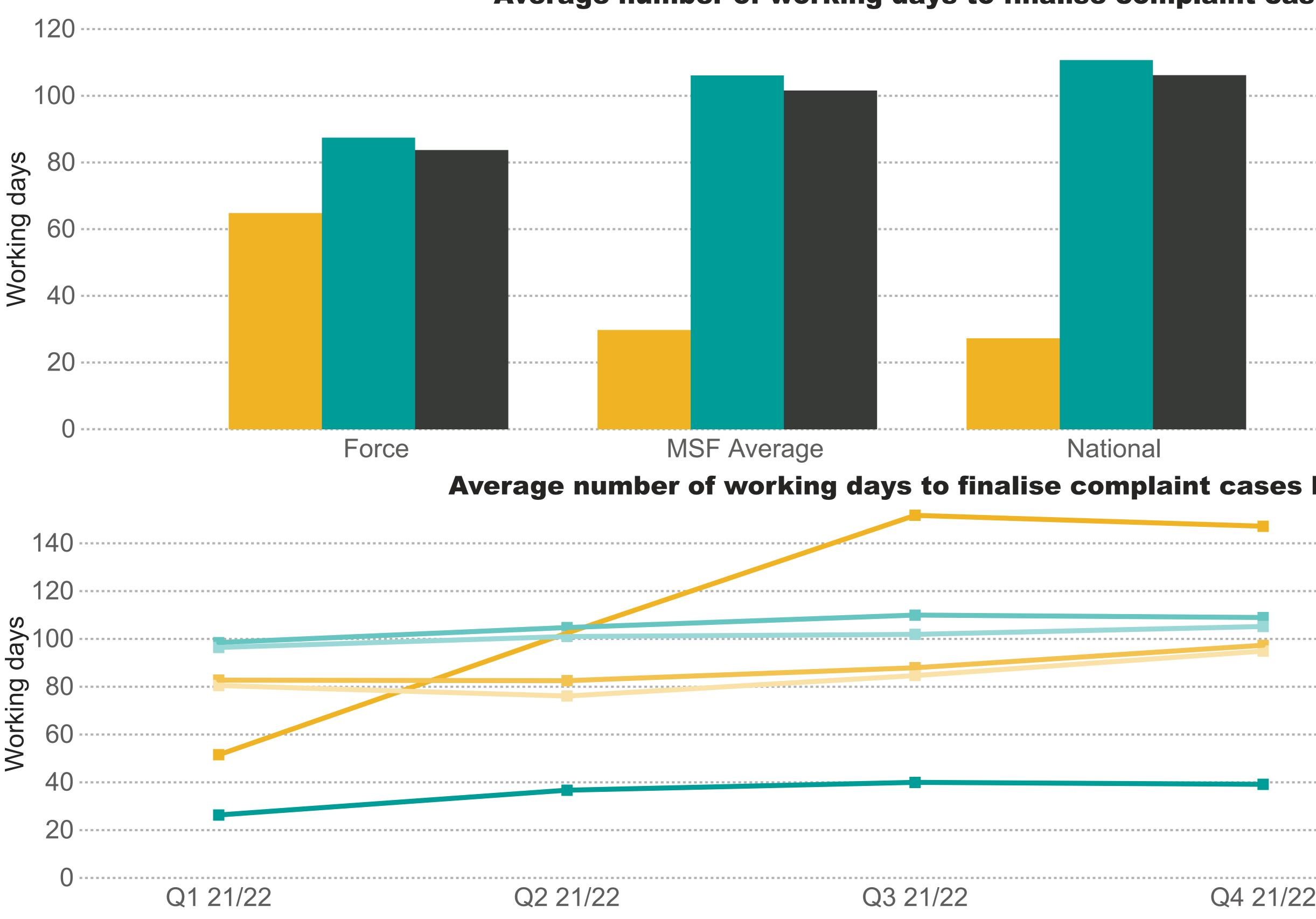




Appropriate Authority: Kent

Section A4: Complaint cases finalised - timeliness

Average number of working days to finalise complaint cases	Force	MSF Average	National	This section shows the time it ta perspective. It gives a breakdow and those that are handled form
Outside of Schedule 3	65	30	27	complaint was made.
Under Schedule 3 (inc suspension)	87	106	111	Complaint cases with 'invalid da
Under Schedule 3 (not inc suspension)	84	102	106	IOPC website performance frame
				invalid dates.



Reporting Period: 01 April 2021 - 31 March 2022 (Q4 2021/22)

Average number of working days to finalise complaint of



takes the force to finalise complaint cases from the customer's own of the time taken to finalise complaint cases handled informally mally under Schedule 3. Timeliness is calculated from the date the

dates' have been removed from the data shown. Please refer to the amework counting rules and calculations on the for an explanation of

cases	
	 Outside of Schedule 3 Under Schedule 3 (inc suspension) Under Schedule 3 (not inc suspension)
es by qua	rter
	 Force: Outside of Schedule 3 Force: Under Schedule 3 (inc suspension) Force: Under Schedule 3 (not inc suspension) MSF: Outside Schedule 3
	 MSF: Under Schedule 3 (inc suspension) MSF: Under Schedule 3 (not inc suspension)

Appropriate Authority: Kent

Section B1: Investigations (all investigation types) - timeliness

This section presents information about complaints handled under Schedule 3 that are investigated. It covers complaint cases investigated by both the force and the IOPC. The data shows how long investigations have been open (active) at the end of the period being reported. Also, the time it takes for allegations that have been investigated to be finalised. Allegations with 'invalid dates' have been removed from finalised timeliness. Please refer to the performance framework counting rules and calculations on the IOPC website for an explanation of invalid dates.

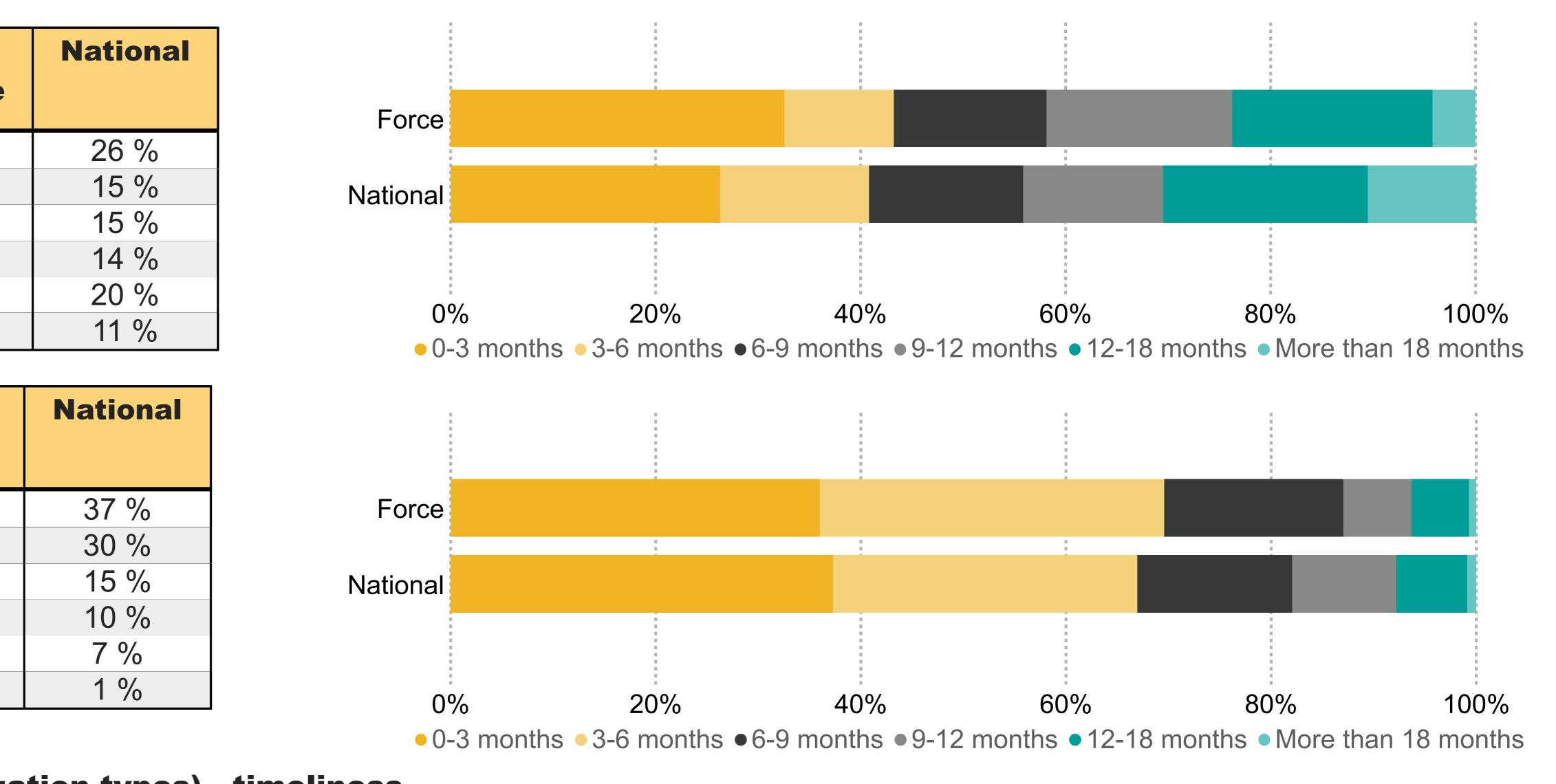
Investigations active for	Force	MSF Average
0-3 months	33 %	30 %
3-6 months	11 %	20 %
6-9 months	15 %	18 %
9-12 months	18 %	12 %
12-18 months	20 %	15 %
More than 18 months	4 %	6 %

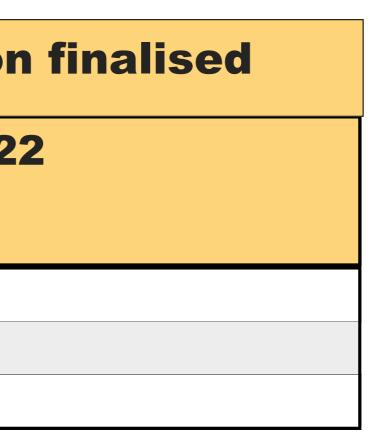
Investigations completed in	Force	MSF Average
0-3 months	36 %	36 %
3-6 months	34 %	30 %
6-9 months	17 %	18 %
9-12 months	7 %	8 %
12-18 months	6 %	6 %
More than 18 months	1 %	1 %

Allegations finalised by investigation (all investigation types) - timeliness

	Year allegation
Average number of working days	2021/2
Force	120
MSF Average	132
National	135

Reporting Period: 01 April 2021 - 31 March 2022 (Q4 2021/22)





Data for 2020/21 was considered experimental. Due to this, figures for that financial year are not reported in this bulletin.



Appropriate Authority: Kent

Section B2: Investigations (by type of investigation) - timeliness

This section presents information about complaint cases handled under Schedule 3 that are investigated, by the type of investigation. It covers complaint cases investigated by both the force and the IOPC. The data shows how long investigations have been open (active) at the end of the period being reported. Also, the time it takes for allegations that have been investigated to be finalised by the type of investigation. At present, allegations finalised by directed investigation'. The IOPC is working with force IT suppliers to ensure that reporting on this is possible in the future.

Allegations with 'invalid dates' have been removed from finalised timeliness. Please refer to the performance framework counting rules and calculations on the IOPC website for an explanation of invalid dates.

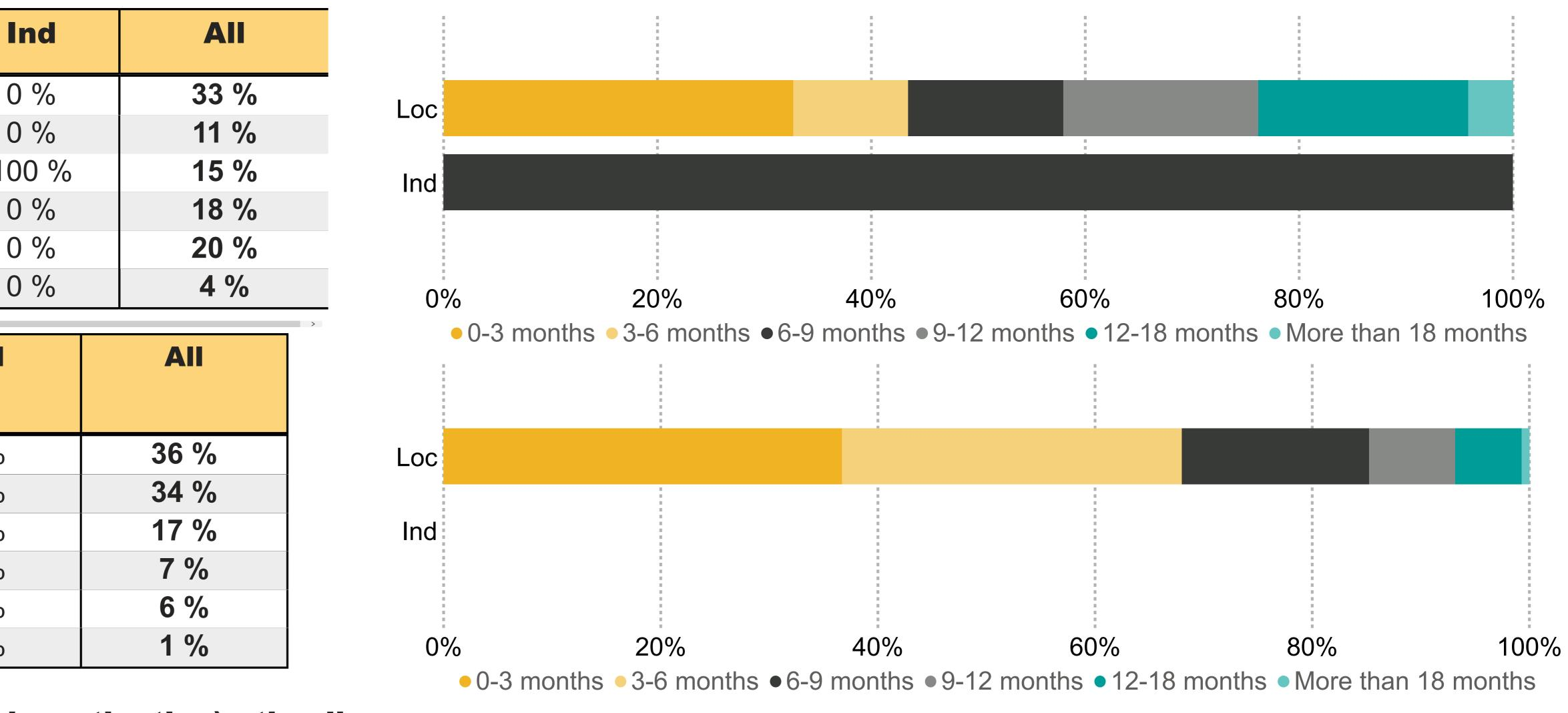
Investigations active for	Loc	Dir	
0-3 months	33 %	0 %	(
3-6 months	11 %	0 %	(
6-9 months	14 %	0 %	1(
9-12 months	18 %	0 %	(
12-18 months	20 %	0 %	(
More than 18 months	4 %	0 %	(

Investigations completed	Loc	Ind
in		
0-3 months	36 %	0 %
3-6 months	34 %	0 %
6-9 months	17 %	0 %
9-12 months	7 %	0 %
12-18 months	6 %	0 %
More than 18 months	1 %	0 %

Allegations finalised by investigation (by type of investigation) - timeliness

	Year allegatio
Average number of working days	2021/2
Local	120
Directed	0
Independent	0
AII	120

Reporting Period: 01 April 2021 - 31 March 2022 (Q4 2021/22)





Data for 2020/21 was considered experimental. Due to this, figures that financial year are not reported in this bulletin.

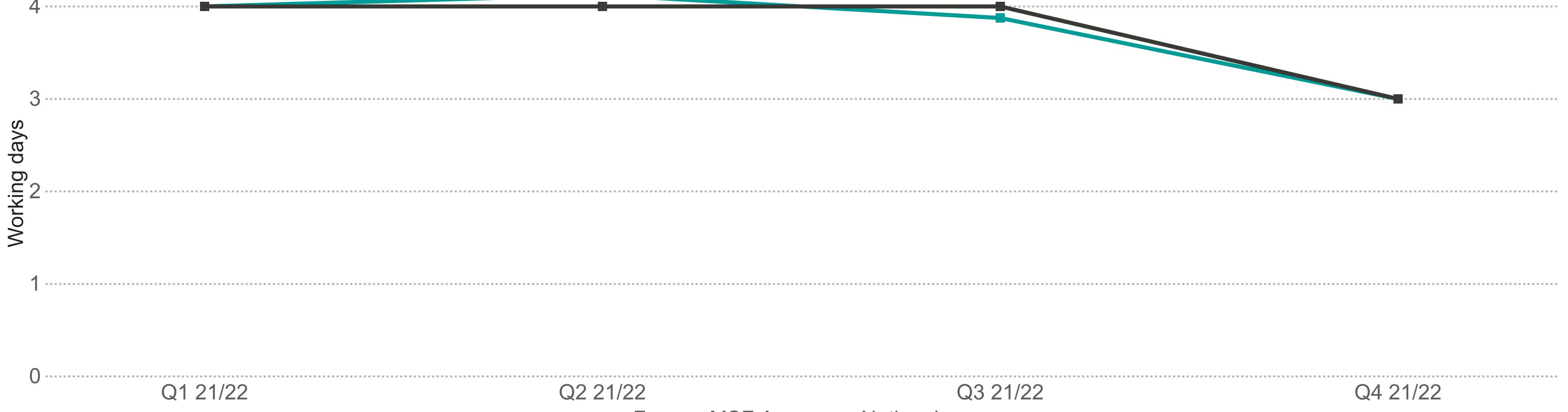


Appropriate Authority: Kent

Section C: Referrals

	Force	Force %	MSF Average	MSF Average %	National	National %
Number referrals received	149		120		5,284	
Number referrals completed	144		119		5,261	
Decision: Independent Investigation	11	8%	8	7%	504	10%
Decision: Directed Investigation	1	1%	1	1%	47	1%
Decision: Local Investigation	91	63%	73	59%	3,073	58%
Decision: Return to Force	40	28%	36	32%	1,591	30%
Decision: Invalid	1	1%	1	1%	31	1%

Average number of working days to complete referrals by quarter



The figures presented in this section include all referrals that the force makes to the IOPC (received), not just those arising from complaints. When the IOPC receives a referral from the force, it reviews the information they have provided. The IOPC decides whether the matter requires an investigation, and the type of investigation. Referrals may have been completed in a different period to when they were received. Where a referral is made by the force on a mandatory basis but does not meet the matter may not fall within the IOPC's remit to assess and will be determined invalid. The sum of decisions may not match the number of referrals completed. This is because some to the attention of the appropriate authority before 1 February 2020 and have investigation type decisions of either managed or supervised.

Reporting Period: 01 April 2021 - 31 March 2022 (Q4 2021/22)

Force MSF Average National



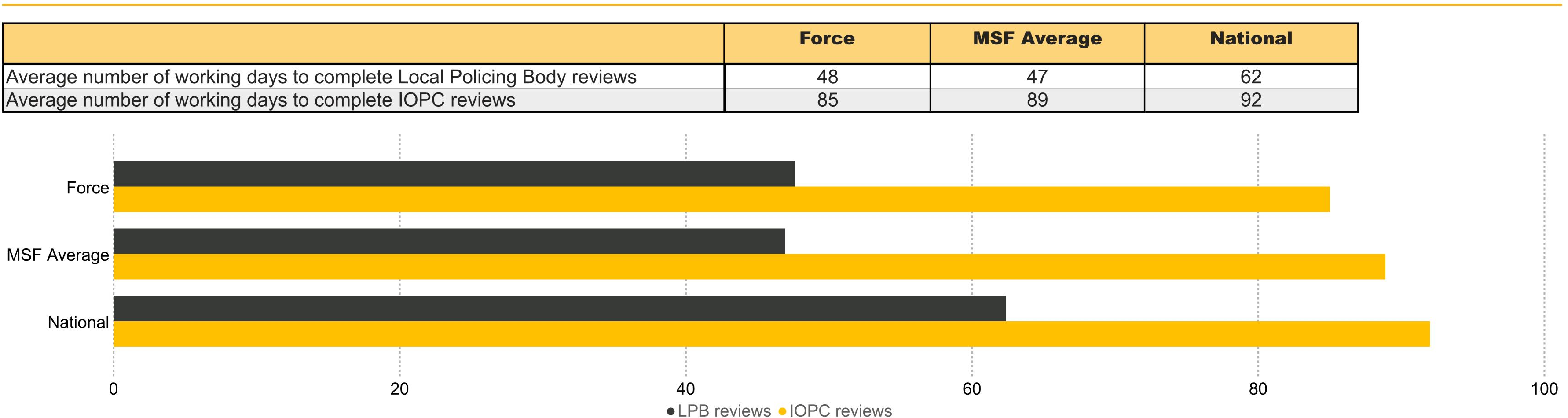


Appropriate Authority: Kent

Section D1: Reviews received

	Complaint cases finalised under Schedule 3	Reviews received	Reviews received as proportion of complaint cases finalised under Schedule 3	Number LPB reviews received - investigation	Number LPB reviews received - non-investigation		Number IOPC reviews received - non-investigation
Force	1,388	294	21 %	0	229	32	33
MSF Average	753	156	21 %	21	99	24	13
National	33,602	6,635	20 %	574	4,456	788	817

Section D2: Reviews timeliness



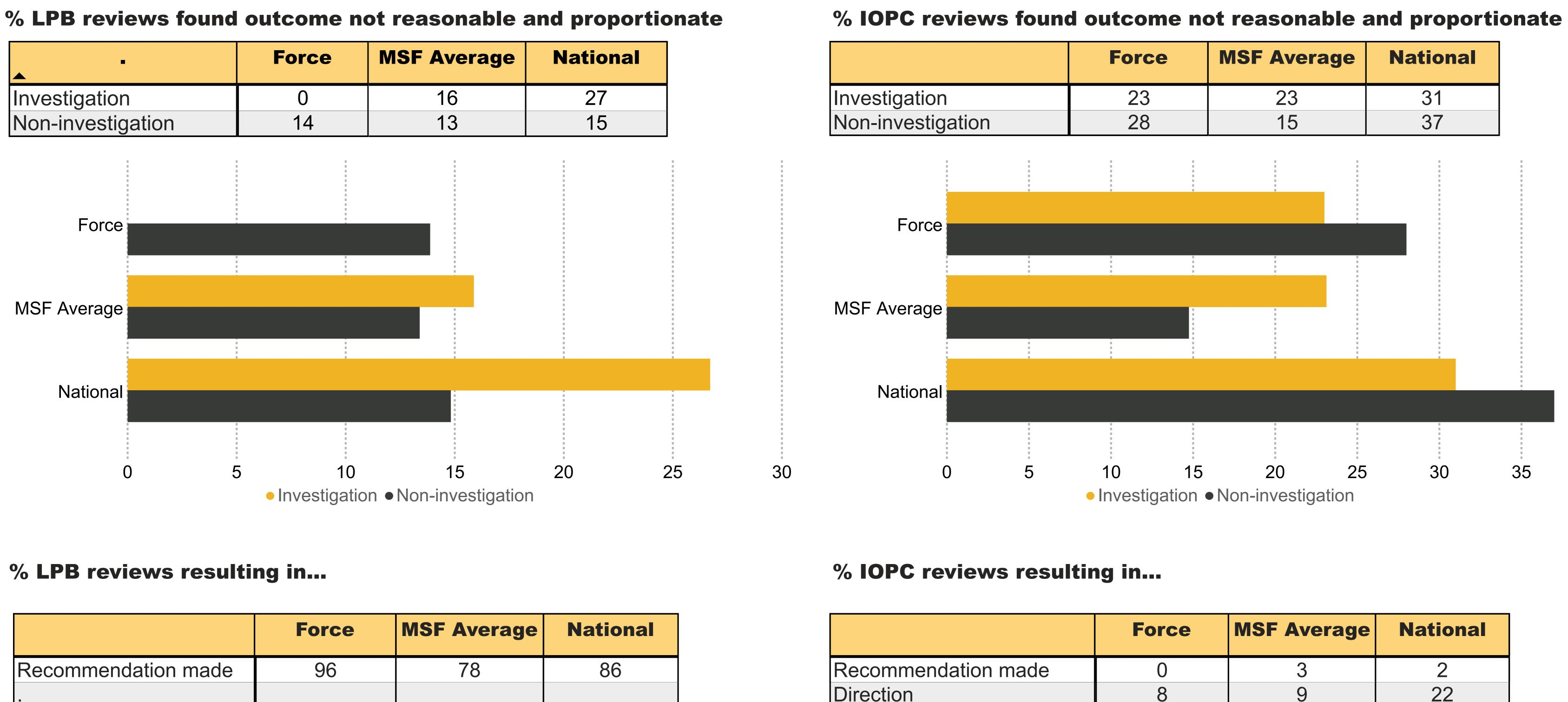
Where a complaint has been recorded under Schedule 3 to the Police Reform Act 2002, the complainant has a right to apply for a review. A person can apply for review if they are unhappy with the way their complaint was handled, or with the outcome. This applies whether the complaint has been investigated by the appropriate authority or handled otherwise than by investigation (non-investigation). The application for a review will be considered either by the local policing body or the IOPC; the relevant review body depends on the circumstances of the complaint. This section presents information about applications for review handled by both local policing bodies and the IOPC. Information about the right of review and who is the relevant review body is available in chapter 18 of the IOPC's Statutory Guidance on the police complaints system (February 2020). Reviews with 'invalid dates' have been removed from reviews timeliness. Please refer to the performance framework counting rules and calculations on the IOPC website for an explanation of invalid dates.

Reporting Period: 01 April 2021 - 31 March 2022 (Q4 2021/22)



Appropriate Authority: Kent

Section D3: Decisions on reviews



	Force	MSF Average
Recommendation made	96	78
-		

This section presents information about the decisions made on reviews by local policing bodies and the IOPC. It includes the proportion of reviews where the relevant review body found the outcome of the complaint was not reasonable and proportionate and those that resulted in a recommendation and, if necessary, a direction to the appropriate authority in respect of any person serving with the police.

Extra work commissioned

The percentage of reviews the relevant review body determines to be not reasonable and proportionate excludes any reviews that were deemed invalid. Invalid reviews may, for example, include applications that were made outside of the 28 day period to submit an application. Some caution is advised when looking at the percentage of reviews that found the complaint case outcome was not reasonable and proportionate due to the sometimes small number of reviews involved.

Where the IOPC does not have enough information to decide on a review of a police force undertakes further work to gather additional evidential material. This is known as commissioning further work. The proportion of reviews completed where additional work was commissioned are shown in this section.



MSF Average National Force 23 23 31 28 15 37 35 20 30 15 25 40 10 Investigation Non-investigation

Force	MSF Average	National
0	3	2
8	9	22
0	0	1

Appropriate Authority: Kent

Section E1.1: Allegation actions - on complaint cases handled outside of Schedule 3

	Force		MSF Average		National	
Actions following outside of Schedule 3 complaint cases	No.	%	No.	%	No.	%
Organisational learning	29	8 %	7	1 %	169	0 %
Individual learning	3	1 %	9	1 %	348	1 %
Policy review	2	1 %	1	0 %	31	0 %
Goodwill gesture	1	0 %	8	1 %	135	0 %
Apology	12	3 %	32	5 %	3312	9 %
Debrief	0	0 %	3	0 %	562	1 %
Explanation	70	19 %	355	52 %	18482	48 %
No further action	199	55 %	149	28 %	11157	29 %
Learning from Reflection	24	7 %	18	3 %	696	2 %

This section presents information about what happened as a result of the allegation level and multiple actions can be selected, where appropriate, on single allegation. The figures shown in this section are based on allegations on finalised complaint cases that resulted in the corresponding action. As more than one action can be selected for a single allegation, the sum of all percentages will not equal 100%.

The actions available once an allegation is finalised depend on how the complaint case has been handled. Please refer to our Guidance on capturing data about police complaints for details of actions available.

Please note: not all of the available actions arising from the complaint handling are shown. The actions presented in this section are those that focus on putting an issue right and preventing it from happening again by encouraging those involved to reflect on their actions and learn.



Appropriate Authority: Kent

Section E1.2: Allegation actions - on complaint cases handled under Schedule 3

	Fo	rce	MSF Average		National	
Actions following Schedule 3 complaint cases	No.	%	No.	%	No.	%
Referral to RPRP	10	1 %	18	3 %	1003	3 %
Learning from Reflection	332	24 %	89	10 %	3364	10 %
Other actions following a case to answer decision	0	0 %	0	0 %	20	0 %
Other action	16	1 %	29	3 %	517	2 %
No further action	969	70 %	499	60 %	15965	48 %
Unsatisfactory Performance Procedure (UPP)	1	0 %	1	0 %	14	0 %
Misconduct proceedings	3	0 %	2	0 %	68	0 %
Explanation	99	7 %	134	26 %	12350	37 %
Debrief	0	0 %	3	1 %	259	1 %
Apology	30	2 %	35	5 %	1737	5 %
Goodwill gesture	0	0 %	0	0 %	14	0 %
Policy review	0	0 %	1	0 %	41	0 %
Individual learning	4	0 %	2	0 %	86	0 %
Organisational learning	112	8 %	20	2 %	588	2 %

This section presents information about what happened as a result of the allegation level and multiple actions can be selected, where appropriate, on single allegation. The figures shown in this section are based on allegations on finalised complaint cases that resulted in the corresponding action. As more than one action can be selected for a single allegation, the sum of all percentages will not equal 100%.

The actions available once an allegation is finalised depend on how the complaint case has been handled. Please refer to our Guidance on capturing data about police complaints for details of actions available.

Please note: not all of the available actions arising from the complaint handling are shown. The actions presented in this section are those that focus on putting an issue right and preventing it from happening again by encouraging those involved to reflect on their actions and learn.



Appropriate Authority: Kent

Section E2: Focus on RPRP, UPP, misconduct and criminal outcomes (for complaint cases handled under Schedule 3)

RPRP and learning

This section focusses on what happened as a result of the complaint case (action) in relation to RPRP, UPP, and a case to answer for misconduct. Actions are captured at allegation level and multiple actions can be selected, where appropriate, on a single allegation. The figures shown in this section are based on allegations on finalised complaint cases that resulted in the corresponding action. As more than one action can be selected for a single allegation, the sum of all percentages will not equal 100%. More than one UPP, RPRP, misconduct meeting and misconduct hearing can result from a single allegation, therefore the numbers shown do not represent the number of these processes which occurred in the period.

Number of complaint cases resulting in below actions	2021/22
RPRP	
National	1003
Force	10
Learning	
National	673
Force	116

RPRP, UPP, misconduct and criminal

	Force		MSF Average		National	
Percentage of complaint cases	No.	%	No.	%	No.	%
resulting in below actions						
RPRP	10	1 %	18	3 %	1003	3 %
Misconduct meeting	2	0 %	1	0 %	55	0 %
Misconduct hearing	1	0 %	1	0 %	14	0 %
UPP	1	0 %	1	0 %	14	0 %

Percentage of complaint cases resulting in below actions	2021/22
RPRP	
National	3 %
Force	1 %
Learning	
National	2 %
Force	8 %





Appropriate Authority: Kent

Notes

Data sources

Data in this bulletin is taken from XML data submissions made by forces to the IOPC every quarter except for IOPC performance data which is taken from the IOPC case management system.

Police force employee numbers are taken from the latest police workforce England and Wales statistics published by the Home Office. - The most similar force (MSF) groups used for the calculation of the MSF averages in this bulletin are those determined by HMICFRS. Please note that the British Transport Police

and City of London Police do not have an MSF group. A list of the MSF groups is available on the IOPC website.

- Figures for City of London include complaint cases logged in relation to 'Action Fraud'. Action Fraud'. Action Fraud'. Action Fraud'. Action Fraud'. by the City of London Police, which is the national policing lead for economic crime.

Performance Framework counting rules and calculation

- The counting rules and calculations used to produce the data shown in this bulletin can be found on the IOPC website.

- Average times are presented in working days and do not include weekends or bank holidays.

Some percentages may add up to more or less than 100% due to rounding.

Complaint cases and allegations with invalid start/end dates have been removed from average time calculations. Therefore, the numbers of complaint cases and allegations used in the average time calculations may be lower than the total number of complaint cases and allegations logged or finalised.

Data constraints

- The data is sourced from live case management systems and provides a snapshot of information as it was at that time. Therefore, there may be variances between the information in this bulletin and information reported at a later date.

Further Information

- A glossary providing a full list of definitions used in this bulletin, can be found on the <u>IOPC website</u>.

- Additional information about the recording of police complaints, including the definitions of the complaint categories, can be found in appendix A of the IOPC's Guidance on <u>capturing data about police complaints.</u>

Information about how the police complaints system operates, who can complain and how reviews are dealt with can be found in the IOPC's Statutory Guidance on the police <u>complaints system (February 2020)</u>.





Independent Office for Police Conduct